# Getting seated

Products that can help a person to comfortably and safely get seated in a vehicle.



### How to choose a swivel base

A quick guide to help you decide what product to use.

Choosing the correct swivel base for a user and their car comes down to a wide range of variables. The user's length, mobility and weight as well as the height of the car's door opening and the angle of the A and B pillar, all play an important role when deciding what will work for each specific user and their car.

So where do you start? We designed our swivel bases with different user needs and vehicle types in mind. The chart below will give you our recommendations and it's a good place to start. Once you know what swivel base might be right for your customer, go to Dealerweb's Vehicle Search to find if there are any specific mounting brackets for their vehicle or other information that might be useful for your situation.

Keep in mind that these are merely our recommendations. Vehicle adaptation is all about adapting to the situation at hand and sometimes that means using a Turny Low Vehicle in a high vehicle.



### Car body styles

These are our recommendations, visit Dealerweb for specifc car models.



HATCHBACK



SEDAN STATION WAGON



SUV



VAN



PRODUCT	FUNCTION	RECOMMENDED CAR BODY STYL *
Turnout SWIVEL BAS	manual swivel	
Turnout E SWIVEL BAS	powered swivel	
Turny Manual SWIVEL BAS	manual swivel, extension and lengthwise adjustment	
Turny Low Vehicle	programmable powered swivel, extension and lengthwise adjustment	
Turny HD SEAT LIFT	manual swivel and powered lift	
Turny Orbit SEAT LIFT	powered swivel and lift	
Turny Evo SEAT LIFT	programmable powered swivel, lift and lengthwise adjustment	
Turny 6-Way	powered swivel, lengthwise adjustment and height adjustment	6 6 6 6 6 6 6 6 6 6 6 6 6 6 6 6 6 6 6

<sup>\*</sup>Visit Dealerweb for specific models and compability.

### Swivel base compatibility matrix

A quick guide to help you find out what fits together.

The below matrix will show what products are compatible with your chosen swivel base. Keep in mind that this only shows if the products are mechanically compatible. It does not indicate that a combination will work in all positions of the car or that it will be a good solution for your customer.

If you are unsure, do not hesitate to contact our Customer Support Centre (CSC): support@braunability.eu or call +46 302 25440.

		ONY		SEATS COM	IPATIBILITY	ACCESSORIES COMPATIBILITY				
PRODUCT	CARONY 16"	CARONY CLASSIC	BEV	СОМРАСТ	RECARO	GS	TILDA TILT	CARO- SLIDE	SLIDE RAILS	
Turnout SWIVEL BAS	×	<b>✓</b> ²	<b>✓</b> 4	<b>✓</b> <sup>4</sup>	<b>✓</b> <sup>4</sup>	<b>✓</b> 1+4	~	<b>✓</b> 6	~	
Turnout E SWIVEL BAS	×	<b>✓</b> ²	<b>✓</b> <sup>4</sup>	<b>✓</b> 4	<b>✓</b> <sup>4</sup>	<b>✓</b> 1+4	~	×	~	
Turny Manual SWIVEL BAS	~	×	×	×	×	×	×	×	built in	
Turny Low Vehicle	×	×	~	×	~	×	×	built in	×	
Turny HD SEAT LIF	<b>✓</b> 3	<b>✓</b> ²	~	~	~	<b>✓</b> ¹	×	×	~	
Turny Orbit	<b>✓</b> ³	<b>✓</b> ²	~	<b>✓</b>	~	<b>✓</b> ¹	×	×	~	
Turny Evo SEAT LIFT	<b>✓</b> ³	<b>✓</b> ³	~	~	✓¹	<b>✓</b> ¹	~	built in	×	
Turny 6-Way	×	×	<b>✓</b> <sup>4</sup>	✓4	<b>✓</b> <sup>4</sup>	<b>✓</b> ¹+4	×	×	✓5	

- requires adapter plate
- requires Carony rails
   requires adapter plate with Carony rails
- requires Slide rails
   required for installation with the non-OEM seats
   only compatible with Turnout 2

### Other helpful tools



#### **Application Tools**

Installing a swivel base can be both time consuming and heavy. The Application tool is designed to eliminate this. In short, the tool is a light weight dummy for a swivel base. It allows you to install the mounting brackets as well as fine tune the position of the swivel base, before taking the swivel base out of the box.



#### Universal mounting brackets

If a vehicle specific mounting bracket isn't available, you must use our universal mounting bracket. Mounting the product in any other way will void its CE-marking and be a potentially dangerous installation. Before you order a Universal mounting bracket, measure the vehicle to ensure that the product fits.



#### **H-Point Measure Tools**

If we have a vehicle specific mounting bracket for a car, you know that the product will fit in a vehicle. This tool will tell you if the product/vehicle combination will fit your customer. By measuring from the so called H-point, you will be able to tell how far from your customer's knees the dashboard will be and how much room they will have above their head.

### **Transfer Board**

A simple solution to help you transfer from wheelchair to car seat.







Our transfer board is a simple aid to help you when getting seated in the car. The board folds out right next to the seat which gives you an amply sized platform to make a short stopover before sliding over to the seat. Once you're comfortably seated you can fold away the transfer board until you need it again. A transfer board is sometimes referred to as a transfer plate or a tip-up plate.

The BraunAbility Transfer Board uses the same bolt holes as the car seat itself. The installation requires no permanent alterations to the vehicle and installing one will not affect your car's resale value. This also means that you can bring your Transfer Board to your next car, providing it's a suitable model.

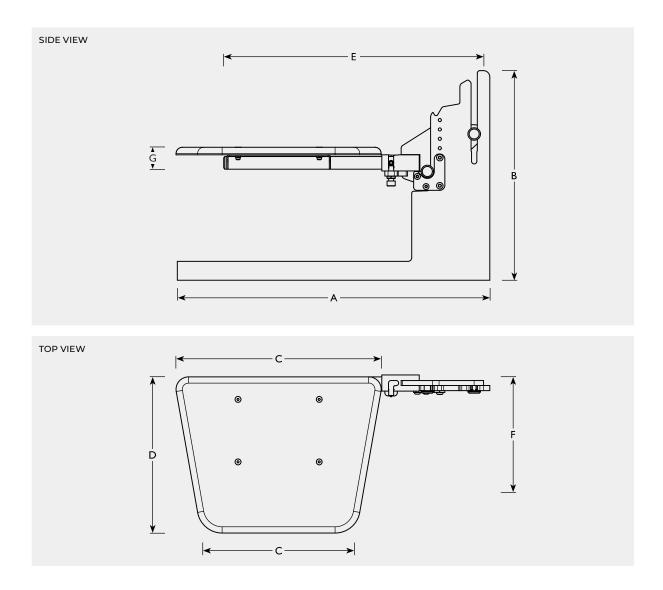
It doesn't matter if you're a driver or a passenger. It's possible to install the BraunAbility Transfer Board on both sides of the car. You can even have two units, one on each side. This could be very useful if you share your car.

### Quick facts

- · Discreet and easy to use
- Drivers and passengers
- No permanent installation

### **Transfer Board**

Dimensions and models



	netaliai netaliet	on in dicke bracke	tr lendir	, reight Boardength	<b>b</b> oard	width Am le	JOET AFFI W	dth. Board	* am neight	. cabacity
Transfer Board		Α	В	С	D	E	F	G		
105956 Transfer Board, left	left	50	33.5	25.9-32.8	25	41.6	17.3	3.7	140	5
105957 Transfer Board, right	right	50	33.5	25.9-32.8	25	41.6	17.3	3.7	140	5

### **Turnout**®

A manual swivel base that rotates the car seat towards the door opening.







Vehicle specific mounting brackets available dealerweb.braunability.eu

SEAT COMPATIBILITY								
BEV	СОМРАСТ	RECARO	GS					
<b>✓</b> <sup>4</sup>	<b>✓</b> <sup>4</sup>	<b>✓</b> <sup>4</sup>	<b>✓</b> ¹+4					

1. requires adapter plate 4. requires Slide rails

CARONY COMPAT						
CARONY	CARONY CLASSIC					
×	<b>✓</b> ²					

ACCESSO	ACCESSORIES COMPATIBI							
TILDA TILT	CARO- SLIDE	SLIDE RAILS						
~	<b>✓</b> <sup>6</sup>	<b>~</b>						

2. requires Carony rails

6. only compatible with Turnout 2  $\,$ 

The Turnout is a swivel base designed for those who find it difficult to enter a vehicle or make a transfer from the wheelchair. Installed as a layer between the vehicle's floor and the car seat the Turnout enables the car seat to be rotated facing outwards. An added bonus is that the rotated seat will be a little bit further out, in other words closer to the user.

This is our most economical manual swivel base. It is suitable for both drivers and passengers. It's available for 2-door or 4-door vehicles.

#### Quick facts

- Entry-level swivel seat
- · Manual swivel
- · Adds minimal height to the seat
- · Low weight



CRASH TEST APPROVED

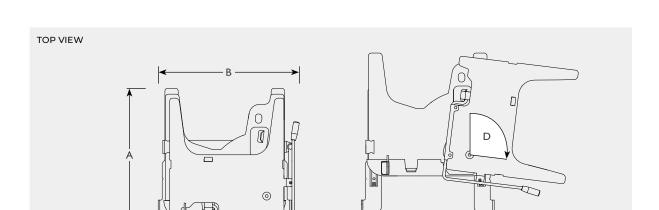


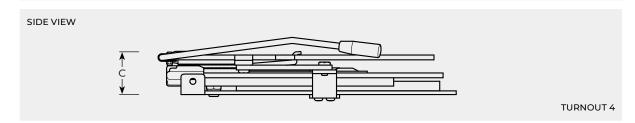
### Turnout®

TURNOUT 4



Requires a mounting bracket (Dealerweb) and Slide rails for installation. Recommended accessories: Tilda, Caroslide







### Open slewing bracket

Adds a slight outwards movement before the swivel, giving more space between knees and dashboard.

**101685** for Turnout 4

		<sub>Installat</sub> i	yehicle c	pe Lendin	widen	<sub>Heigh</sub> r	Swiveler	rae rae	wiee ent Vertice	, travel weigh	. dagated
Turno	ut			Α	В	С	D	E	F		
102597	Turnout 2	right	2 door	49	45	5.8/7.1**	0-97°	n/a*	n/a	180	21
102598	Turnout 2	left	2 door	49	45	5.8/7.1**	0-97°	n/a*	n/a	180	21
102599	Turnout 4	right	4 door	49	45	7.9	0-97°	n/a	n/a	180	21
102600	Turnout 4	left	4 door	49	45	7.9	0-97°	n/a	n/a	180	21
105129	Universal mounting bracket***										
105138	Application tool	right									
105139	Application tool	left									
100505	Slide rails (BEV, Compact, GS)										
100197	Slide rails (Recaro)										

All weights and dimensions are given in kilograms and centimetres, and for reference only. Weight capacity refers to the total weight of the seat, accessories and user.

\*Use Caroslide (101864) to add electric lengthwise movement. \*\*Height depends on how you mount the included spacer.

\*\*\*Check Dealerweb for vehicle specific mounting brackets before ordering the universal mounting bracket

### Turnout® E

A powered swivel base that rotates the car seat towards the door opening.







Vehicle specific mounting brackets available dealerweb.braunability.eu

	SEAT COMPATIBILITY								
BEV	COMPACT	REC							
<b>✓</b> <sup>4</sup>	<b>✓</b> <sup>4</sup>	<b>✓</b> <sup>4</sup>	<b>✓</b> ¹+4						

1. requires adapter plate 4. requires Slide rails

~	<b>J</b> <sup>2</sup>		
CARONY CARO	NY CLASSI TILD		SLID RAILS
CARONY COMPATI	BILITY ACCI	ESSORIES COMP	ATIBIL

2. requires Carony rails

The Turnout is a swivel base designed for those who find it difficult to enter a vehicle or make a transfer from the wheelchair. Installed as a layer between the vehicle's floor and the car seat the Turnout enables the car seat to be rotated facing outwards. An added bonus is that the rotated seat will be a little bit further out, in other words closer to the user.

This is our most economical powered swivel base. It is suitable for both drivers and passengers. It's available for 2-door or 4-door vehicles.

#### Quick facts

- Entry-level swivel seat
- Manual or powered swivel
- · Adds minimal height to the seat
- · Low weight

### Specifications

POWER SUPPLY ...... 12 \





### Turnout® E

Dimensions and models

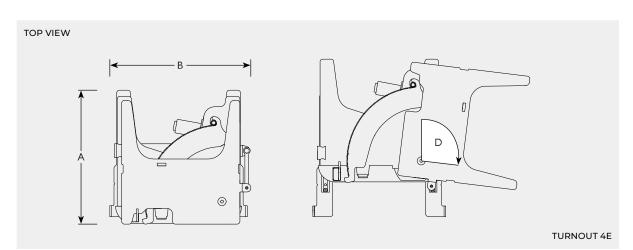


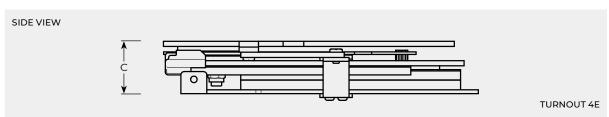


CLIMATE TEST APPROVED



Requires a mounting bracket (Dealerweb) and Slide rails for installation. Recommended accessories: Tilda







### Open slewing bracket

Adds a slight outwards movement before the swivel, giving more space between knees and dashboard.

**102242** for Turnout 4E



#### Universal remote

Transmitter and a receiver. 4 channels.

106046 Universal remote

		<sub>Ire</sub> altaid	Jehicle o	pe Lendir	width	<sub>Hei</sub> ght.	Swivelie	reudit	ruite ent overhent Vertice	weigh	Jrit meight
Turno	ut E			Α	В	С	D	E	F		
102601	Turnout 2E	right	2 door	49	45	5.8/7.1*	0-97°	n/a	n/a	180	22
102602	Turnout 2E	left	2 door	49	45	5.8/7.1*	0-97°	n/a	n/a	180	22
102603	Turnout 4E	right	4 door	49	45	7.9	0-97°	n/a	n/a	180	25
102604	Turnout 4E	left	4 door	49	45	7.9	0-97°	n/a	n/a	180	25
105129	Universal mounting bracket**										
105138	Application tool	right									
105139	Application tool	left									
100505	Slide rails (BEV, Compact, GS)										
100197	Slide rails (Recaro)										

All weights and dimensions are given in kilograms and centimetres, and for reference only. Weight capacity refers to the total weight of the seat, accessories and user. \*Height depends on how you mount the included spacer.

\*\*Check Dealerweb for vehicle specific mounting brackets before ordering the universal mounting bracket

## Turny® Manual

A manual swivel base that rotates and extends the seat almost completely outside the vehicle.









**Vehicle specific mounting brackets available** dealerweb.braunability.eu

SEAT COMPATIBILIT								
BEV	СОМРАСТ	RECARO	GS					
×	×	×	×					

• Only compatible with the Carony 16" seat.

CARONY COMPATIBILITY						
CARONY CLASSIC						
×						

ACCESSORIES COMPATIBILITY						
TILDA TILT	CARO- SLIDE	SLIDE RAILS				
×	×	built in				

The Turny Manual allows the seat to be rotated towards the door opening and then partly extended over the sill. As the name suggest the Turny Manual is a hand operated swivel base.

During the swivelling part of the operation, the user's head will be inside the vehicle. Not until the Turny Manual is extended, will the user pass through the door opening. This gives the care giver more control of the situtation and making the procedure more comfortable for the user.

The lengthwise adjustment of the Turny Manual has three positions. Two of them are 8 cm apart. These can be used as comfort adjustment of the seat inside the car. The third position allows the seat to move and additional 16 cm when extending.

Turny Manual is specifically made for the Carony 16" and has several features that makes installation quick and easy.

### Quick facts

- Made for Carony 16"
- Easy to install
- Pre-mounted H-bracket for fast installation
- Slim design
- 8 cm comfort adjustment
- 16 cm extension



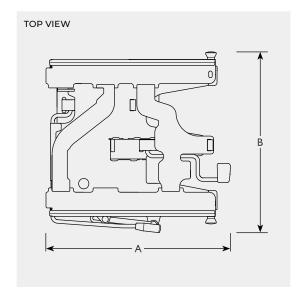


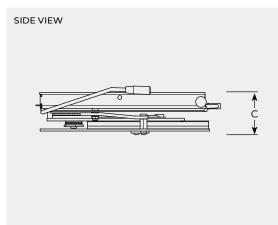
### Turny® Manual

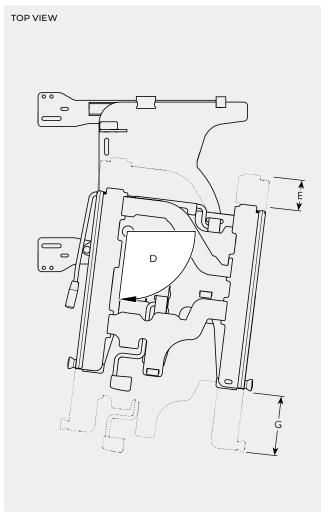
Dimensions and models

Requires a mounting bracket (Dealerweb) for installation.

\*Recommended accessories: Application tool







		res <sup>alit</sup> es	orir Jule Length	, wider	Height	Shirel 15	Jerd <sup>e</sup> Lerd	chaise ent novement	i travel	or Weigh	Capacity Unit weight
Turny	Manual		Α	В	С	D	Е	F	G		
103928	Turny Manual for Carony	right	52	51	11	0-97°	8	n/a	16	150	28
103929	Turny Manual for Carony	left	52	51	11	0-97°	8	n/a	16	150	28
104065	Application tool	right									
104066	Application tool	left									
104087	Universal mounting bracket*	front									

### Turny® Low Vehicle

A programmable powered swivel base that rotates the car seat and extends it almost completely outside the vehicle.









**Vehicle specific mounting brackets available** dealerweb.braunability.eu

SEAT COMPATIBILIT								
BEV	СОМРАСТ	RECAR						
<b>✓</b>	×	<b>✓</b>	<b>✓</b> ¹					

1. requires adapter plate

CARONY COMPATIBILITY						
CARONY	CARONY CLASSIC					
×	×					

ACCESSORIES COMPATIBILITY						
TILDA TILT	CARO- SLIDE	SLIDE RAILS				
×	built in	×				

The Turny Low Vehicle is a swivel seat that will allow the user to get seated outside the vehicle, before being comfortably moved to a safe position inside. Having the car seat outside of the vehicle can be very helpful when getting seated or making the transfer from a wheelchair.

The Turny Low Vehicle is the most advanced swivel seat on the market today. Its many unique features makes it possible to adapt car models previously thought impossible to adapt with a swivel seat.

Designed to be installed in a  $4^{\circ}$  tilt, improving both comfort and pressure relief. The tilt also optimises the position of the user during swivel and extension, which in turn makes even more cars possible to adapt.

### Quick facts

- Advanced swivel seat
- Powered swivel and extension
- Programmable movement path provides excellent head space and leg space
- Adjustable comfort position
- Unique 4° tilt installation gives numerous benefits

### Specifications

POWER SUPPLY ......12 V





### Turny® Low Vehicle Dimensions and models



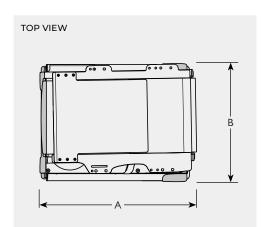
CYCLE TEST APPROVED

FLAMMABILITY TEST APPROVED

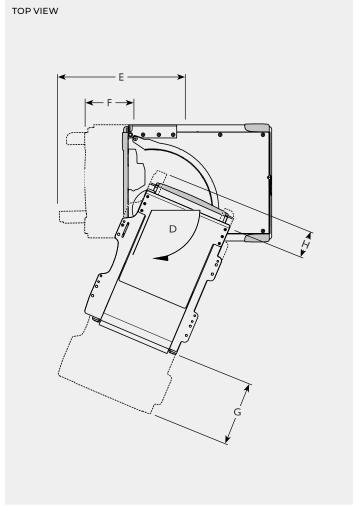
CLIMATE TEST APPROVED



Requires a mounting bracket (Dealerweb) for installation. Recommended accessories: Application tool, BraunAbility Remote







		ng dhai	on'in Jide Lendin	width	Heidht	Sniveli	Mores	nert mind mod	se ent mode mort extensi	or or	se tension	weigh:	Leapacid Unit weigh
Turny	Low Vehicle		Α	В	С	D	E	F	G	Н	I		
103259	Turny Low Vehicle	right	61	47	11	0-113°	51	0-41	30	10	4°	140	65
103260	Turny Low Vehicle	left	61	47	11	0-113°	51	0-41	30	10	4°	140	65
103648	Application tool	right											
103649	Application tool	left											
103562	Universal mounting bracket*	front											
105106	BraunAbility Remote: Turny Low	Vehicle											

## Turny® HD

A manual swivel base with powered lift that rotates the car seat and brings it completely outside the vehicle.









Vehicle specific mounting brackets available dealerweb.braunability.eu

SEAT COMPATIBILI							
BEV	СОМРАСТ	RECARO					
<b>✓</b>	<b>~</b>	<b>✓</b>	<b>✓</b> ¹				

1. requires adapter plate

CARONY COMPAT					
CARONY	CARONY CLASSIC				
✓³	<b>✓</b> ²				

ACCESSORIES COMPATIBIL						
TILDA TILT	CARO- SLIDE	SLIDE RAILS				
×	×	~				

The Turny HD is a seat lift that will allow the user to get seated outside the vehicle, before being comfortably lifted to a safe position inside. Having the car seat completely outside of the vehicle and at a height of choice can be very helpful when getting seated or making the transfer from a wheelchair.

Turny HD features manual swivel and powered lift. It is suitable for passenger side installation only.

#### Quick facts

- · Entry-level seat lift
- Powered lift
- Manual swivel
- · Generous lifting height
- · Optional footrest

### **Specifications**

POWER SUPPLY ...

To guarantee your safety BraunAbility products are designed and tested according to current directives and standards.

NOTE! Turny HD is delivered without covers. Covers are sold separately.

<sup>2.</sup> requires Carony rails3. requires adapter plate with rails







### Turny® HD

Dimensions and models

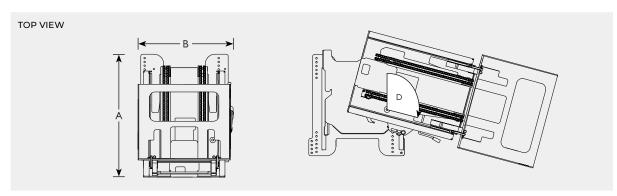
CRASH TEST APPROVED

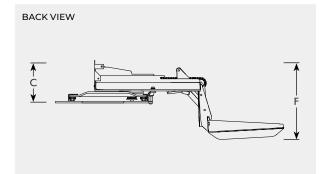
CYCLE TEST APPROVED



CLIMATE TEST APPROVED

Requires covers and a mounting bracket (Dealerweb) for installation. Recommended accessories: Footrest









Contour covers 101522 300 model, grey colour 101523 480 model, grey colour

Flat covers 101463 300 model, right side 101464 300 model, left side 101465 480 model, right side 101466 480 model, left side



Seat spacers **101227** 35 mm **100728** 70 mm



Turny HD/Orbit footrest 101292



Door safety switch 102622



Universal remote 106046

		ښ.	legalatori, rapide			á	sure take				
		Installat	Length	Width	Height	Swivelro	Length	nvise net vertic	al Weigh	capac Unitweight	
Turny	HD		Α	В	С	D	E	F			
102281	Turny HD, 300	right	59*	47.5*	16.5	0-105°	n/a	30	170	59	
102282	Turny HD, 300	left	59*	47.5*	16.5	0-105°	n/a	30	170	59	
102285	Turny HD, 480	right	59*	47.5*	16.5	0-105°	n/a	48	170	61	
102286	Turny HD, 480	left	59*	47.5*	16.5	0-105°	n/a	48	170	61	
105140	Application tool	right									
105141	Application tool	left									
105130	Universal mounting bracket**	front									
105131	Universal mounting bracket**	middle									

### Turny® Orbit

A powered swivel and lift base that rotates the car seat and brings it completely outside the vehicle.









Vehicle specific mounting brackets available dealerweb.braunability.eu

SEAT COMPATIBILI							
BEV	COMPACT	RE					
<b>~</b>	~	<b>~</b>	<b>✓</b> ¹				

1. requires adapter plate

CARONY COMPATIBILITY						
CARONY	CARONY CLASSI					
<b>✓</b> ³	<b>✓</b> ²					

ACCESSORIES COMPATIBILIT					
TILDA TILT	CARO- SLIDE	SLIDE RAILS			
×	×	~			

The Turny Orbit is a seat lift that will allow the user to get seated outside the vehicle, before being comfortably lifted to a safe position inside. Having the car seat completely outside of the vehicle and at a height of choice can be very helpful when getting seated or making the transfer from a wheelchair.

Turny Orbit features powered swivel and lift. It is suitable for passenger side installation only.

### Quick facts

- · Entry-level seat lift
- · Powered lift and swivel
- Generous lifting height
- Optional footrest

#### Specifications

POWER SUPPLY ...... 12 V

To guarantee your safety BraunAbility products are designed and tested according to current directives and standards.

NOTE! Turny Orbit is delivered without covers. Covers are sold separately.

<sup>2.</sup> requires Carony rails3. requires adapter plate with rails







### Turny® Orbit

Dimensions and models

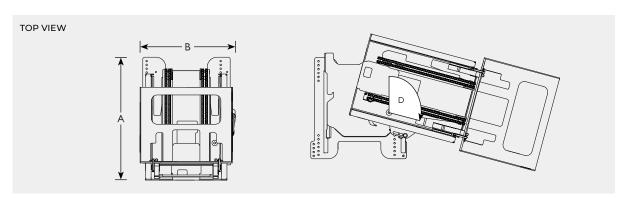
CRASH TEST APPROVED

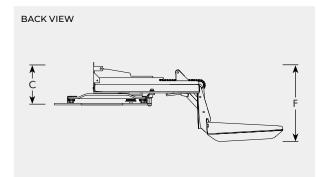
CYCLE TEST APPROVED





Requires covers and a mounting bracket (Dealerweb) for installation. Recommended accessories: Footrest









Contour covers 101522 300 model, grey colour 101523 480 model, grey colour

Flat covers 101463 300 model, right side 101464 300 model, left side 101465 480 model, right side 101466 480 model, left side



Seat spacers **101227** 35 mm **100728** 70 mm



Turny HD/Orbit footrest



Door safety switch 102622



Universal remote 106046

		Installatic	n in vehicle	, width	<sub>Hei</sub> gh <sup>t</sup>	Swivel	r <sub>de</sub>	najse ent Vertic	Meigh	Cappeted Line Holder
Turny	Orbit	lu <sub>ze</sub>	A Servi	yic B	C Y <sub>e,</sub>	D D	E Ser. K	F V	41e.	Ur.
102287	Turny Orbit, 300	right	59*	47.5*	16.5	0-97°	n/a	30	170	60
102288	Turny Orbit, 300	left	59*	47.5*	16.5	0-97°	n/a	30	170	60
102291	Turny Orbit, 480	right	59*	47.5*	16.5	0-97°	n/a	48	170	62
102292	Turny Orbit, 480	left	59*	47.5*	16.5	0-97°	n/a	48	170	62
105140	Application tool	right								
105141	Application tool	left								
105130	Universal mounting bracket**	front								
105131	Universal mounting bracket**	middle								

All weights and dimensions are given in kilograms and centimetres, and for reference only. Weight capacity refers to the total weight of the seat, accessories and user.

\*Measured without covers. \*\*Check Dealerweb for vehicle specific mounting brackets before ordering the universal mounting bracket

### Turny® Evo

A programmable powered swivel and lift base that rotates the car seat and brings it completely outside the vehicle.









**Vehicle specific mounting brackets available** dealerweb.braunability.eu

SEAT COMPATIBILI							
BEV	СОМРАСТ	REC					
<b>✓</b>	<b>✓</b>	<b>✓</b> ¹	<b>✓</b> ¹				

1. requires adapter plate

CARONY COMPATIBILITY						
CARONY	CARONY CLASSIC					
<b>✓</b> ³	<b>✓</b> ³					

ACCESSO	ACCESSORIES COMPATIBILIT					
TILDA TILT	CARO- SLIDE	SLIDE RAILS				
~	built in	×				

3. requires adapter plate with rails

The Turny Evo is a seat lift that will allow the user to get seated outside the vehicle, before being comfortably lifted to a safe position inside. Having the car seat completely outside of the vehicle and at a height of choice can be very helpful when getting seated or making the transfer from a wheelchair.

The unique feature of the Turny Evo is its programmable movement path. This allows the Turny Evo to be individually tailored to each user/vehicle combination and enables many driver's side installations.

#### Quick facts

- · Advanced seat lift
- Programmable movement path provides excellent head space and leg space
- · Powered lift and swivel
- Generous lifting height
- Built-in foot rest
- Adjustable comfort position

### Specifications

POWER SUPPLY ...... 12 V







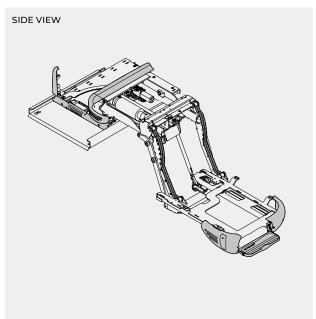
### Turny® Evo

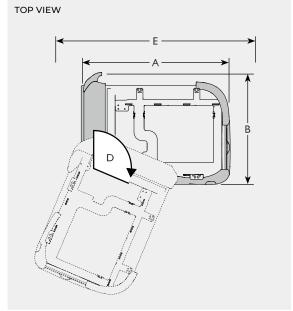
Dimensions and models

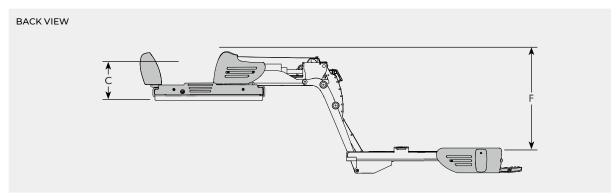
CRASH TEST APPROVED CYCLE TEST APPROVED



Requires a mounting bracket (Dealerweb) for installation. Recommended accessories: Application tool, BraunAbility Remote







		inetallatic	nin de Length	Width	<sub>H</sub> eight.	Shiveliz	leuditi	niesent Vertical	riavel Weight	Capacital Unit weight
Turny	Evo		Α	В	С	D	E	F		
103261	Turny Evo	right	70.3	54.2	16.3	0-113°	0-41	39	180	84
103262	Turny Evo	left	70.3	54.2	16.3	0-113°	0-41	39	180	84
103532	Application tool	right								
103533	Application tool	left								
103562	Universal mounting bracket*	front								
103563	Universal mounting bracket*	middle								
05169	BraunAbility Remote: Turny Evo									

### Turny® Evo BIS

A kit solution consisting of the Turny Evo, our seat with an integrated belt and a vehicle-specific mounting bracket.









Vehicle specific mounting brackets available dealerweb.braunability.eu

CARONY COMPAT					
CARONY	CARONY CLASSIC				
×	×				

ACCESSORIES COMPATIBILIT						
TILDA TILT	CARO- SLIDE	SLIDE RAILS				
×	built in	×				

This kit is designed for second-row installations in vans. With an integrated seat belt, when you move the Turny Evo, forward or backward, the belt moves with you, always maintaining that perfect seat belt geometry. This is important because wearing a seat belt correctly is what saves your life. It's why children use a booster seat until they are big enough to get the proper seat belt geometry by themselves.

Additionally, the seat belt is close enough to reach when you're seated. A seat belt attached the C pillar in a van, can be hard if not impossible to reach when seated. Especially if rotating your upper body is painful or difficult.

As with all our seats, the BIS is crash-test approved to provide you with the best possible protection in the unfortunate event of a crash.

The BIS Seat is a fully functional and comfortable car seat, available for both left and right side installations. Naturally, it comes with functions like adjustable backrest recline. The backrest can also be folded forward over the seat cushion if necessary. The BIS Seat can also be adapted with armrests if desired.

### **Quick facts**

- Advanced seat lift
- Programmable movement path provides excellent head space and leg space
- · Powered lift and swivel
- Generous lifting height
- Built-in foot rest
- Adjustable comfort position

### Specifications

POWER SUPPLY ...... 12 V







### Turny® Evo BIS

Models

Recommended accessories: BraunAbility Remote









CLIMATE TEST APPROVED

FLAMMABILITY TEST APPROVED









### Turny Evo BIS kits

Citroën Space Tourer 2016-, right
Fiat Talento 2016-2020, right
Fiat Talento 2016-2020, left
Ford Transit Custom 2019-, right
Ford Transit Custom 2019-, left
Ford Tourneo Custom 2013-, right
Ford Tourneo Custom 2013-, left
Mercedes-Benz V-Class 2014-, right
Mercedes-Benz V-Class 2014-, left
Nissan NV300 2014-, right
Nissan NV300 2014-, left
Opel/Vauxhall Vivaro 2019-, right
Opel/Vauxhall Vivaro 2014-2018, right
Opel/Vauxhall Vivaro 2014-2018, left
Opel/Vauxhal Zafira 2020-, right
Peugeot Traveller 2016-, right
Renault Trafic 2014-, right
Renault Trafic 2014-, left

106029	Toyota ProAce 2016-, right
105998	Volkswagen T6 2015-, right
105999	Volkswagen T6 2015-, left
106075	Volkswagen T6 Multivan 2015-, right
106076	Volkswagen T6 Multivan 2015-, left
105996	Volkswagen T5 2003-2015, right
105997	Volkswagen T5 2003-2015, left
106073	Volkswagen T5 Multivan 2003-2015, right
106074	Volkswagen T5 Multivan 2003-2015, left

#### Accessories

103083	Armrest bracket for BIS seat (order one per side)
100429	Armrest for BEV/Compact seat, left side
100428	Armrest for BEV/Compact seat, right side
100848	Armrest kit for BEV/Compact seat

### Turny® 6-Way

Transfer from wheelchair to the front seat, inside the vehicle.









**Vehicle specific mounting brackets available** dealerweb.braunability.eu

SEAT COMPATIBILI							
BEV	СОМРАСТ	RECARO	GS				
<b>✓</b> <sup>4</sup>	<b>✓</b> ⁴	<b>✓</b> <sup>4</sup>	<b>✓</b> ¹+4				

1. requires adapter plate 4. requires Slide rails

CARONY COMPATIBILIT				
CARONY CLASSIC				
×	×			

ACCESSORIES COMPATIBILITY					
TILDA TILT	CARO- SLIDE	SLIDE RAILS			
×	built in	<b>✓</b> 5			

5. required for installation with non-OEM seats The Turny 6-Way makes it easy to get from the wheel-chair to the front seat and vice versa. As the name suggests the seat lift can move in 6 directions; up, down, forward, backward as well as rotate left to right. This means that you can bring the seat backwards, rotate it to face the inside of the car and set to your desired height.

Basically, you move the seat into an optimal position for you to transfer to and from your wheelchair. Once seated you have the luxury of using the controls to position yourself exactly as you like. The Turny 6-Way can be installed on the driver's side as well as on the passenger's side.

#### Quick facts

- Powered adjustment in six directions
- · Adjustable comfort position
- Crash test approved
- Supports OEM seat electrical functions
- Optional foot rest

#### **Specifications**

POWER SUPPLY ...... 12 \

To guarantee your safety BraunAbility products are designed and tested according to current directives and standards.

#### Installation kits

Complete kits for installation in the floor and for the seat on top.

106056 Kit: Citroën Jumper Mk 3 2006-106057 Kit: Citroën Relay Mk 3 2006-106058 Kit: Fiat Ducato Mk3 2006-105980 Kit: Fiat Talento 2016-105974 Kit: Ford Tourneo Custom 2012-105975 Kit: Ford Transit Custom 2013-Kit: Mercedes-Benz Sprinter 2018-, left 106053 Kit: Mercedes-Benz Sprinter 2018-, right 106054 105971 Kit: Mercedes-Benz V-Class 2014-105972 Kit: Mercedes-Benz Viano 2014-105973 Kit: Mercedes-Benz Vito 2014-105979 Kit: Nissan NV300 2014-Kit: Opel Vivaro 2014-2018 **106055** Kit: Peugeot Boxer 2006-**105976** Kit: Renault Trafic 2014-**105978** Kit: Vauxhall Vivaro 2014-2018 **105981** Kit: Volkswagen T6 2015-

**105982** Kit: Volkswagen T5 2003-2015





### Turny® 6-Way Dimensions and models

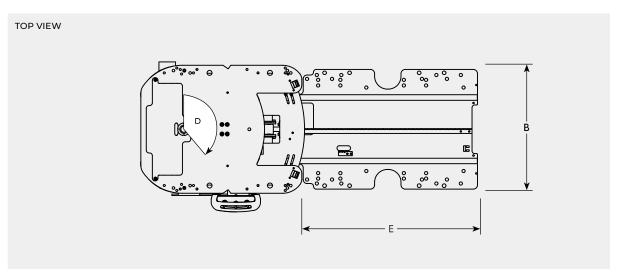


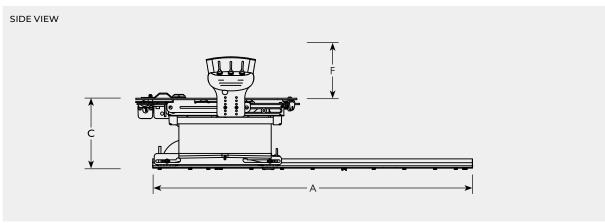
CYCLE TEST APPROVED

FLAMMABILITY TEST APPROVED



Requires an installation kit for installation. Recommended accessories: Footrest





		installati	orin licke Length	Width	, Height	save large	lendith.	niesent Wernert	Meidh	capacies Unit weight
Turny	6-Way		Α	В	С	D	E	F		
105838	Turny 6-Way	both	115*	43	17-34.7	0-140° / 0-120° **	70.4	17.7	180	54
105991	Universal mounting bracket***	floor								
05992	Universal mounting bracket OEM seat***	seat								
105970	Footrest	both								
100505	Slide rails (BEV, Compact, GS)									
100197	Slide rails (Recaro)									

### **Accessories**

### Getting seated



SWIVEL BASE COMPATIBILITY							
TURNOUT	TURNY MANUAL	TURNY LOW VEHICL	TURNY HD/ORBI	TURNY EVO	TURNY 6-WAY		
~	×	×	×	~	×		

### Tilda

Tilda is an ergonomic tilt function with many uses. Installed under the car seat it allows the seat to be tilted in three steps, giving the user options in seating position for pressure relief and comfort when using a swivel seat. It can also be used to lower the user's head enough to clear the roof when swivelling in or out of the vehicle.

101837	Tilda, right	Tilting:	0°, 7°, 11°, 15°
101838	Tilda, left	Height:	2.4 cm
101839	Tilda footrest	Weight:	7 kg



SWIVEL BASE COMPATIBILITY							
TURNOUT	TURNY MANUAL	TURNY LOW VEHICL	TURNY EVO	TURN 6-WAY			
<b>✓</b> 6	×	built in	×	built in	built in		

### Caroslide

Powered slide function for car seats. Installed under the car seat the Caroslide, allows the user to adjust their seating position lengthwise in the vehicle. Works for both left and right side installation and is prepared for all of our seats.

101864	Caroslide	Maximum slide:	24 cm
		Height:	4.1 cm
		Weight:	10 kg

6. only compatible with Turnout 2 (not E-model)



SWIVEL BASE COMPATIBILITY							
TURNOUT	TURN MANUA	TURNY LOW VEHICLE	TURNY HD/ORBIT	TURNY EVO	TURNY 6-WAY		
~	built in	×	~	×	<b>✓</b>		

### Slide rails

Manual slide function for car seats. Installed between the product and the car seat, Slide Rails allows the user to adjust their seating position lengthwise in the vehicle. Works for both left and right side installation and is prepared for all of our seats.

100505 Slide rails (BEV, Compact, GS) 100197 Slide rails (Recaro)

Maximum slide: 22 cm Height: 2.5 cm Weight: 2.5 kg

### Vehicle seats

### Getting seated

### **Compatibility Matrix**

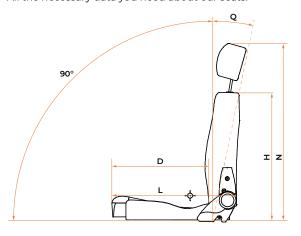
Our seats can be used with a majority of our Getting seated products, but there are a couple of exceptions. Use the matrix below to find which seats are available for each product.

	BEV	Compact	Recaro	GS	BIS
Turnout	YES <sup>2</sup>	YES <sup>2</sup>	YES <sup>2</sup>	YES1+2	NO
Turny Manual <sup>3</sup>	NO	NO	NO	NO	NO
Turny Low Vehicle	YES	NO	YES	YES <sup>1</sup>	NO
Turny HD/Orbit	YES	YES	YES	YES <sup>1</sup>	NO
Turny Evo	YES	YES	YES <sup>1</sup>	YES <sup>1</sup>	YES*
Turny 6-Way	YES <sup>2</sup>	YES <sup>2</sup>	YES <sup>2</sup>	YES1+2	NO

1. requires adapter plate 2. requires slide rails 3. only compatible with Carony 4. only available as a kit solution

### **Specifications**

All the necessary data you need about our seats.





	BEV	BEV Kids	Compact	Recaro	GS	BIS
Length (L)	63 cm	54.5 cm	59 cm	60-64 cm	52-55 cm	63 cm
Width (W)	51 cm	51 cm	51 cm	54 cm	51 cm	51 cm
Height (H)	62 cm	62 cm	63 cm	65 cm	76 cm	69 cm
Height with headrest (N)	78-90 cm	78-90 cm	81-88 cm	80-85 cm	93 cm	85-92 cm
Depth (D)	47-52 cm	38.5-43.5 cm	48 cm	49,5-53,5 cm	22-45 cm	49 cm
Max recline (Q)	44°	44°	90°	90°	90°	90°
Weight	13 kg	13 kg	12 kg	18 kg	28 kg	19 kg

All dimensional measures taken at 20°-22° recliner angle.

L = Taken at H-point height, W = Widest part of seat, H = Height without headrest, N = Height including headrest, D = Taken at lumbar support, Q = Max possible recliner angle

### **BEV Seat**

Ergonomic low built seat, specially designed for easy individual adaptation.





	SWIVEL BASE COMPATIBILITY						
TURNOUT	TURNY MANUAL	TURNY LOW VEHICLE	TURNY HD/ORBIT	TURNY EVO	TURNY 6-WAY		
<b>✓</b> <sup>4</sup>	×	<b>✓</b>	~	<b>✓</b>	<b>✓</b> <sup>4</sup>		

4. requires Slide rails

The BEV seat has been designed for fitting in combination with the Turny or the Turnout swivel seats whenever available space means that a seat of the low-level type would be a major benefit.

The BEV seat has another great advantage in that the flat sides of the cushion have easy-slide upholstery well suited to transfers to and from a wheelchair.

The cushions in the backrest and base are removable, beneath which a variety of extras such as torso or lumbar supports can be fitted. The cushions are easily removed from their Velcro fasteners for cleaning or replacement.

There are also a number of practical accessories that further adapt seat use by those with particular needs and wishes.

The BEV seat is also available in a kids version, for children who need a shorter cushion or have other specific needs, such as a lower headrest.

The BEV Seat is tested and approved according to M1 standards.

### **Quick facts**

- Highly adaptable with many accessories
- Low built
- M1 approved

### **Specifications**

WEIGHT	13 kg
DIMENSIONS (H, L, W)	78-90 x 63 x 51 cm
SEAT DEPTH	47-52 cm





BEV Seat Models







102594 BEV Kids seat







### **Compact Seat**

Economic low built seat.





	9	SWIVEL BASE C	OMPATIBILI	TY	
TURNOUT	TURNY MANUA	TURNY LOW VEHICLE	TURNY HD/ORBI	TURNY EVO	TURN 6-WAY
<b>✓</b> <sup>4</sup>	~	×	~	~	<b>✓</b> <sup>4</sup>

4. requires Slide rails







Compact Seat is a safe and economical alternative to other more feature-rich car seats that are designed to blend in with the vehicle's interior.

The optional Plus kit raises the front of the seat cushion which increases seating comfort and helps prevent users from sliding forward. We highly recommend this kit on all Compact Seat installations.

The Compact Seat is tested and approved according to M1 standards.

#### Quick facts

- Blends in with the car interior
- Adaptable with accessories
- · Optional Plus kit for increased seating comfort
- · Low profile
- M1 approved

#### Specifications

WEIGHT	12 kg
DIMENSIONS (H, L, W)	81-88 x 59 x 51 cm
SEAT DEPTH	48 cm

To guarantee your safety BraunAbility products are designed and tested according to current directives and standards.

 102593
 Compact seat

 102978
 Compact seat Plus

 102893
 Plus raising kit

 100458
 Comfort headrest, Compact/BEV

 100665
 Neck roll

 100428
 Armrest kit

 100429
 Armrest, right

 100420
 Armrest, left

103902 H-point bracket (Compact seat)

**NOTE!** Compact Seat does NOT have a release catch that allows the backrest to fold forward.

Manufactured by Recaro

# Recaro Specialist L

Comfortable and ergonomic low built seat.







	SWIVEL BASE COMPATIBILITY								
TURNOUT	TURN MANUAL	TURNY LOW VEHICLE	TURNY HD/ORBIT	TURNY EVO	TURNY 6-WAY				
<b>✓</b> <sup>4</sup>	~	<b>~</b>	~	✓1	<b>✓</b> <sup>4</sup>				

1. requires adapter plate 4. requires Slide rails







The Recaro Specialist L seat is a low built seat with a bucket seat cushion. Pull-out seat extensions together with robust side bolsters of the backrest ensure a comfortable and ergonomically correct driving position.

The Recaro Specialist L is tested and approved according to M1 standards.

#### Quick facts

- Blends in with the car interior
- Excellent support for both legs and thighs
- Adaptable with accessories
- · Low profile
- M1 approved

### **Specifications**

WEIGHT	18 kg
DIMENSIONS (H, L, W)	80-85 x 60-64 x 54 cm
SEAT DEPTH	49.5-53.5 cm

To guarantee your safety BraunAbility products are designed and tested according to current directives and standards.

 100693
 Recaro Specialist L

 101153
 Comfort headrest, Recaro

 100665
 Neck roll

 102618
 Armrest kit

 101879
 Armrest, right

 101880
 Armrest, left

102812 Adapter plate for Turny Evo 103784 Release handle for Turny Low Vehicle 103903 H-point bracket (Recaro) 100197 Slide rails (Recaro)

### **GS Seat**

Highly adaptable seat for children and people of short stature.







	9	SWIVEL BASE C	OMPATIBILI	TY	
TURNOUT	TURNY MANUAL	TURNY LOW VEHICLE	TURNY HD/ORBIT	TURNY EVO	TURNY 6-WAY
<b>✓</b> ¹	×	×	<b>✓</b> ¹	<b>✓</b> ¹	<b>✓</b> ¹

1. requires adapter plate

On the GS Seat, almost everything can be individually adjusted, for example, the seat depth and the position of each armrest in all three dimensions. The GS Seat also has a wide number of accessories that will help further adapt the seat to a user's specific needs.

Designed with the growing child in mind, the GS Seat can be adjusted to provide comfortable and safe seating.

The GS Seat is tested and approved according to M1 standards.

### Quick facts

- Highly adaptable with many accessories
- Can "grow" with the user
- Easy to adjust for the caregiver
- M1 approved

### Specifications

WEIGHT	28 kg
DIMENSIONS (H, L, W)	93 x 52-55 x 51 cm
SEAT DEDTH	22-45 cm

To guarantee your safety BraunAbility products are designed and tested according to current directives and standards.

NOTE! The posture belt included in the GS Seat is not a safety belt.

NOTE! GS seat is not tested according to ECE R44 or R129.





**GS Seat** Models



**103235** GS Seat 5-point belt, headrest small sides, leg support





**103245** Incontinence cover Protects the seat cushion



**103244** Footrest **103253** Straps with loop **103088** Heel support



103248 Relieve table If the armrest is not enough



**103249** Abduction block Keeps legs apart



103247 Lumbar support, air



103250 Headrest For tall users



**103089** Chest padding 5-p belt Improves comfort and prevents belt sliding apart





**103086** Adapter plate Gives BEV Seat hole pattern

### **Carony**®

Transfer from wheelchair to car seat without lifting.







	5	SWIVEL BASE C	OMPATIBILI	т	
TURNOUT	TURNY MANUA	TURNY LOW VEHICLE	TURNY HD/ORBIT	TURNY EVO	TURNY 6-WA
×	<b>✓</b>	×	<b>✓</b> ³	<b>✓</b> ³	×

3. requires adapter plate with rails

The Carony is a wheelchair that lets the user stay seated in the wheelchair when moving into the car. By docking onto a swivel base the entire wheelchair seat, with the seated user, can slide into the car, where it becomes the car seat.

Our latest version has been improved in many different ways in terms of comfort for the user, ergonomics and functions for the carer as well as a simplified installation process.

The included seat itself is highly adaptable with individually adjustable armrests, torso support and thigh support. A built in pneumatic bladder allows the front of the cushion to be raised to further improve seating comfort.

It comes in a discreet grey colour and has a sleek design matching both the interior and exterior of today's cars

Suitable for people of all sizes, including those of short stature and children.

For a full review of the Carony's features, visit Dealerweb.

#### Quick facts

- Integrated push handles with brakes
- Many adjustment points for user comfort
- 16" high quality wheels with reflective stripes
- · Improved stability
- One model only
- Uses same seat for both wheelchair and vehicle
- Puncture free front wheels

#### Specifications

FRAME MATERIAL	. meta
FRAME COLOUR	. grey
SEAT COLOUR	black



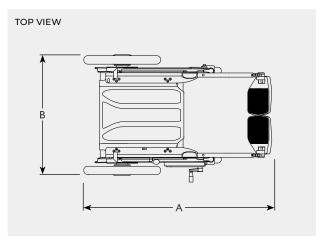


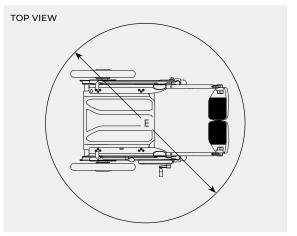
### Carony®

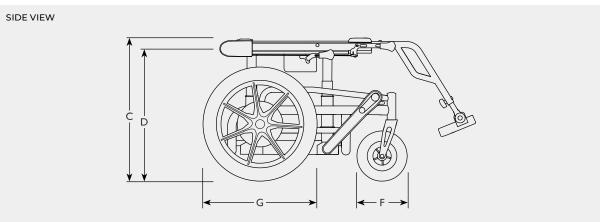
Dimensions and models

PATENT PENDING

Requires a swivel seat for docking to a car. Recommended accessories: Anti-tip device and Calf/heel support









### Adapter: Turny Evo

Required to use a Carony 16" with the

104072 Turny Evo adapter plate



### Adapter: Turny HD/Orbit

Required to use a Carony 16" with the Turny HD/Orbit.

104073 Turny HD/Orbit adapter plate

	dia <sub>se</sub> e	gergide Length	width	<sub>H</sub> eight	Oodking he	jjr. <sup>k</sup> Cleartu	Ining space	wheel diameter	neel diameter	ur used in a sight of the contract of the cont
Carony		Α	В	С	D	E	F	G		
103927 Carony 16" (wheelbase + seat)	both*	71	64	43-57	37-51	113**	7"	16"	120	15.5
104072 Adapter plate with rails: Turny Evo										

All weights and dimensions are given in kilograms and centimetres, and for reference only. \*mount the brake lever on one of the two sides \*\* Including footrest, anti-tip device and seat. Handles add another 6 cm if folded out.

104073 Adapter plate with rails: Turny HD/Orbit

## Carony® accessories

### Getting seated

#### Anti-tip device

With the intention to make it as easy as possible to use and to adapt the wheelchair to any situation, the anti-tip device is both activated and deactivated using the feet. Be it going down a couple of steps or traversing a higher obstacle.

104069 Anti-tip device





### Puncture free wheels

Rear inner tubes are available in a puncture free version with the same premium quality and look.

104071 Puncture free wheels, rear



### Elevating leg support

Improved leg support for those with long legs or rigid knees.

**104081** Elevating leg support, right **104082** Elevating leg support, left



### 2-point hip belt

Provides good support and prevents you from sliding forward in the seat.

**100425** 2-point hip belt



### Belt deflector

Places the seat belt at the correct angle for a small user/child.

105796 Belt deflector



### Child armrest converter plates

Moves the armrests closer to the user's body and includes holes for child torso supports.

105795 Child armrest plates



### Child headrest

Lower than the standard headrest to fit a child. Has integrated attachments for the 4-point shoulder harness.

105640 Child headrest



### Thigh and torso support

Fitted anywhere along the slit along the backrest or under the seat, the premium adjustable torso support and thigh support provides a rigid brace wherever they're needed.

104083 Thigh support, right 104084 Thigh support, left 104085 Torso support, right 104086 Torso support, left 105183 Child torso support, right\*
105184 Child torso support, left\*
\*requires the child armrest converter
plates (105795) for mounting



### 4-point shoulder harness

Distributing pressure across a 25% greater surface area than a traditional H-style harness, the 4-point shoulder harness has a body-contouring shape for optimal support and a comfortable fit. Curved pads follow the contours of the shoulders and ribcage, with a low-placed sternum strap for easy adjustability.

 105854
 XX Small, 21-24 cm
 105639
 Small, 28-33 cm

 105853
 X Small, 24-28 cm
 104056
 Large, 41-48 cm



#### Universal elastic strap

The 148 cm strap provides temporary or all-day support for travel, work, therapy, sports and fittings. Use on the chest, abdomen, thighs or lower legs. Adds 72 cm to the original Universal elastic strap.

104057 Universal elastic strap (148 cm) 104058 Elastic extension strap (72 cm)



### Calf / heel support

With great pressure distribution and durability, they support the lower legs and control flexion without risk of bruising. Breathable fabric provide air circulation and comfort. Attaches around the leg rests using Velcro. Easy to move.

104059 Calf/heel support

### Carony® Classic

A wheelchair that transforms into a car seat, while the user stays seated.







	9	SWIVEL BASE C	OMPATIBILI		
TURNOUT	TURNY MANUAL	TURNY LOW VEHICLE	TURNY HD/ORBIT	TURNY EVO	TURNY 6-WAY
<b>✓</b> ²	×	×	<b>✓</b> ²	<b>✓</b> ²	×

2. requires Carony rails

The Carony Classic is a wheelchair that lets the user stay seated while transferring to the car seat. By docking the wheelchair to either a swivel seat or seat lift, the wheelchair seat can be slid off its base and onto the docking plate where the seat locks safely in place and becomes the car seat. In short, a user can move from wheelchair to car seat and vice versa completely without lifting.

Available with 12" or 24" wheels and suitable for people of all sizes including those of short stature and children.

#### Quick facts

- Uses same seat for both wheelchair and vehicle
- Highly customisable
- 12" or 24" rear wheels
- Approved to be used as a wheelchair during transport (requires transport fittings)
- Compatible with Tilda tilt function

### Specifications

FRAME MATERIAL	meta
FRAME COLOUR	red

To guarantee your safety BraunAbility products are designed and tested according to current directives and standards.

**NOTE!** See the Carony Classic configurator for available options.



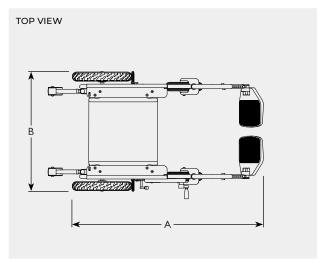


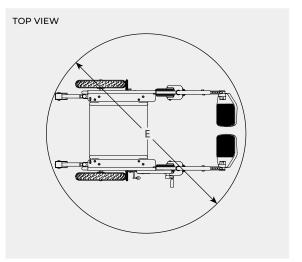
### Carony® Classic

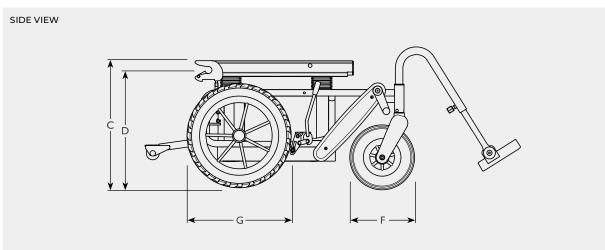
Dimensions and models

Requires a swivel seat for docking to a car.

Recommended accessories: Tilda







	Brakeer	Documente and Control of the Control					ortuget gat <sub>Unit</sub> aneight			
Carony Classic, chassis		Α	В	С	D	E	F	G		
Carony Classic 12", chassis	right	67	61	38-48	35-45	115**	8"	12"	100	15
Carony Classic 12", chassis	left	67	61	38-48	35-45	115**	8"	12"	100	15
Carony Classic 24", chassis	right	79*	67	38-48	35-45	119**	7"	24"	100	19
Carony Classic 24", chassis	left	79*	67	38-48	35-45	119**	7"	24"	100	19
Carony Classic 12" fixed, chassis	right	67	61	38, 43, 48	35, 40, 45	115**	8"	12"	100	14
Carony Classic 12" fixed, chassis	left	67	61	38, 43, 48	35, 40, 45	115**	8"	12"	100	14

# Carony® Classic Configurator

Choose a model, seat and add docking rails.







Carony	Classic	Fixed	12"
--------	---------	-------	-----

#### INCLUDES

- Seat (choose which)Chassis 12" fixed height
- 12" rear wheels
- 8" front wheels • footrest
- carriage
- push handle
- armrests

### Carony Classic 12"

#### INCLUDES

- Seat (choose which)
- Chassis 12" adjustable height
- 12" rear wheels
- 8" front wheels
- footrest
- carriage • push handle
- armrests

### Carony Classic 24"

#### INCLUDES

- Seat (choose which)
- Chassis 24" adjustable height
- 24" rear wheels
- 7" puncture free front wheels
- footrest
- carriage
- push handle
- armrests
- · anti-tip protection

SEAT	RIGHT	LEFT	RIGHT	L FT	RIGHT	LEFT
BEV seat	101232	101233	100399	100402	100872	100889
BEV Kids seat	101245	101246	101243	101244	101423	101422
Compact seat	102715	102716	102711	102712	102713	102714
Recaro Specialist L	102717	102718	100683	100684	100905	100906







BEV Kids seat



Compact seat



Recaro Specialist L

### • Select docking rails for the swivel seat to use it with the Carony Classic

	Carony Classic Fixed 12"	Carony Classic 12"	Carony Classic 24"
SWIVEL BASE	CARONY DOCKING RAILS	CARONY DOCKING RAILS	CARONY DOCKING RAILS
Turnout	475 mm (102720)	475 mm (102720)	550 mm (102721) / 600 mm (102722)
Turny HD/Orbit	475 mm (102720)	475 mm (102720)	475 mm (102720)
Turny Evo	550 mm incl. adapter plate* (102811)	550 mm incl. adapter plate* (102811)	550 mm incl. adapter plate* (102811)

 $<sup>^{\</sup>star}$  On the Turny Evo the Carony rails are mounted on an adapter plate.

# Carony® Classic accessories

### Getting seated



### 2-point hip belt

Provides good support and prevents you from sliding forward in the seat.

**100425** 2-point hip belt



### 4-point shoulder harness

Posture support in all directions. Curved pads with a low-placed sternum strap for easy adjustability.

105854 XX Small, 21-24 cm 105853 X Small, 24-28 cm 105639 Small, 28-33 cm 104056 Large, 41-48 cm



### Universal elastic strap

Versatile support strap that can be used on the chest, abdomen, thighs or lower legs.

104057 Universal elastic strap 104058 Elastic extension strap



#### Neck roll

Extra support for the neck and head.

100665 Neck roll



#### Elevating leg support

Improved leg support for those with long legs or rigid knees.

100424 Elevating leg support, right 100426 Elevating leg support, left



#### Calf / heel support

Add support to the calfs or place behind the heels to prevent the feet from slipping off the foot rests.

104059 Calf/heel support



#### Foot support, small

A shorter foot rest for children or people of short stature.

100754 Foot support, small



#### Heel belt

Adds supports to the heels and prevents the feet from slipping off the foot rests.

100630 Heel belt



### Puncture free wheels

The original Carony Classic wheels but filled with gel instead of air.

100438 12" rear, 2pcs (CC 12") 100697 8" front, 1pcs (CC 12"/24") 101278 7" front, 1pcs (CC 24")



### Anti-tip device

Prevents the Carony from tipping over backwards.

102719 Anti-tip protection



#### Level raising kit

Raise the seat height 50mm using this kit.

**100700** Raising kit, 50mm

### **Seating options**

### Getting seated



#### 2-point hip belt

Provides good support and prevents you from sliding forward in the seat.

100425 2-point hip belt



### 4-point shoulder harness

Posture support in all directions. Curved pads with a low-placed sternum strap for easy adjustability.

105854 XX Small, 21-24 cm **105853** X Small, 24-28 cm **105639** Small, 28-33 cm 104056 Large, 41-48 cm



#### Universal elastic strap

Versatile support strap that can be used on the chest, abdomen, thighs

104057 Universal elastic strap 104058 Elastic extension strap



#### Neck roll

Extra support for the neck and head.

100665 Neck roll





Will help achieve an upright sitting position which is required in order for the regular safety belt in vehicles to work properly.

100955 Careva Spinal belt, 5 channels, 2 buckles, Medium/Large

101670 101671 Careva Combi kit, small Careva Combi kit, medium 101672

Careva Combi kit, large Careva chest (thoracic) belt, 80cm 100959 100958 Careva chest (thoracic) belt, 100cm 100957 Careva chest (thoracic) belt, 120cm 100590 Careva chest (thoracic) belt, 135cm Careva pelvic T-belt, small Careva pelvic T-belt, medium 100968 100587

Careva pelvic T-belt, large



Will help achive an upright sitting position which is required in order for the regular safety belt in vehicles to work properly.

**102581** Crossit

102582 Seat pad (option) 102583 Chest buckle (option)



### XL-belt

100969

3-point belt suitable for seats where a standard seat belt is missing.

100162 XL-belt, 4.4m

Female buckle, long stalk (500mm), right Female buckle, long stalk (500mm), left 102122 102123 Female buckle, flexible short stalk (200mm) 102124 Female buckle, short stalk (200mm)







Ensures proper seatbelt geometry at all times.

103347 Bestvest, small 103348 Bestvest, medium 103349 Bestvest, large 103350 Bestvest, X large

103351 103352 Bestvest child, 116-128 cm Bestvest child, 128-140 cm Bestvest child, 140-152 cm 103354 Bestvest child, 152-164 cm